## THE BRANDON™ TRAX

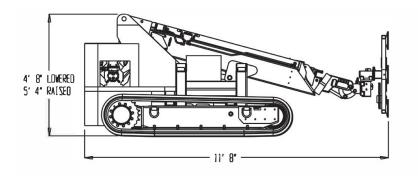
# **GLASS-LIFTER**

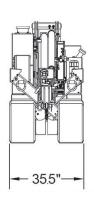


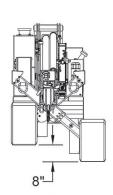


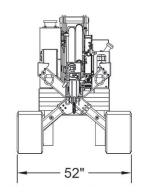
#### **Proactive Safety features**

- Warning you of potential problems
- User friendly command prompts
- Continually Monitors Lifting Operations
- Maximizes productivity
- Reduces human error











### **Track Drive for Turf and Rough Terrain Operation**

#### **Features**

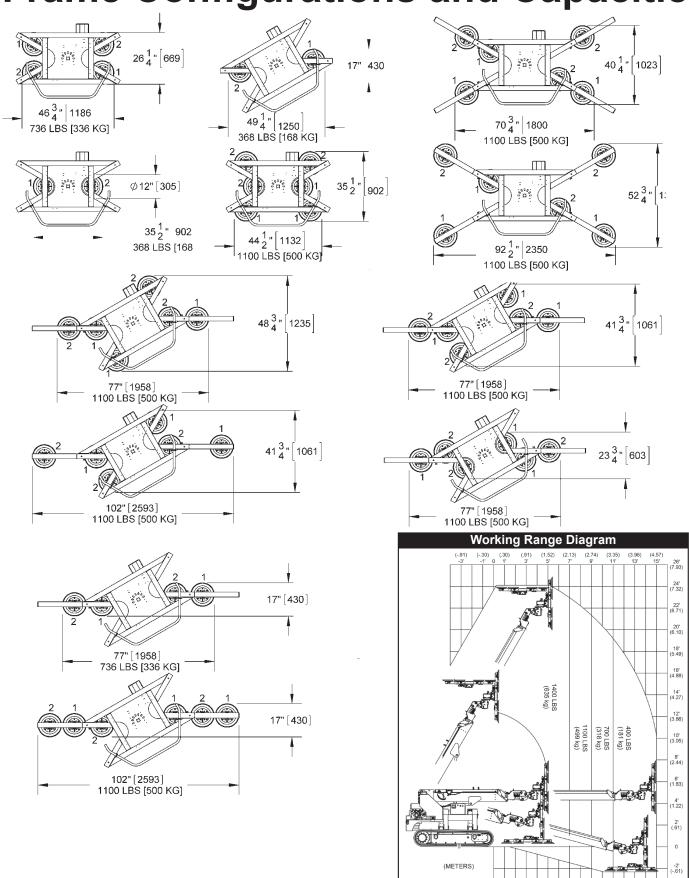


Manual over-ride for quick, precise adjustments



Tip assembly unloads on cart for tight access maneuvering

# Frame Configurations and Capacities



The Brandon  $Trax^{0} \xrightarrow[(30)]{11} \xrightarrow{(91)} (91) \xrightarrow{(1.52)} (2.73) \xrightarrow{(2.74)} (2.74) \xrightarrow{(3.35)} (3.96)$ 

